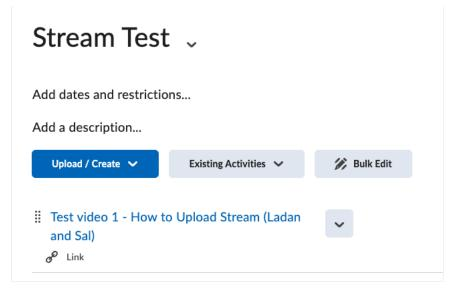
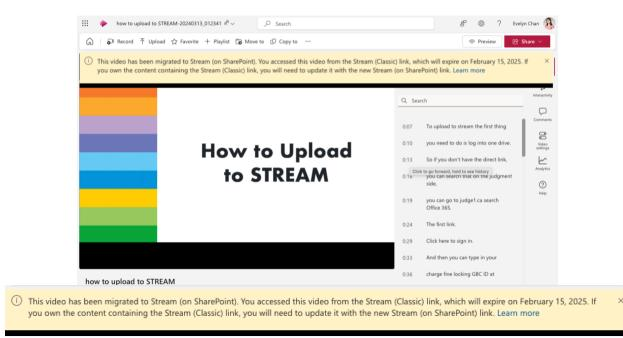
How to Update Stream (Classic) Video Links with Stream (on SharePoint) Links in Brightspace


Step 1: Locate your video in Brightspace. Click on the link to open .



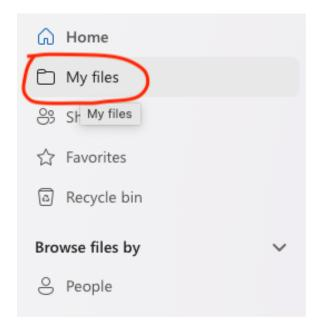
Step 2: In Stream, a reminder message appears at the top of the screen to update links.



Step 3: Locate the App Launcher (9 dots) in the top left corner and click on OneDrive.



Step 4: Click on My Files or folder icon located in the left column of your screen.



Step 5: Click on Stream Migrated Videos folder.

	ß	Name ~	Modified \downarrow \checkmark	Modified By $ \smallsetminus $
		TLX Newsletter	March 14	Evelyn Chan
0		Stream Migrated Videos 🖻 🖒	March 13	Evelyn Chan
		Stream Migrated Videos Captioning Request for Bernie's Internation	December 11, 2023	Evelyn Chan
	-	CDN 403456	0	e i circ

Step 6: Click to open your chosen video to make sure it is the correct one.

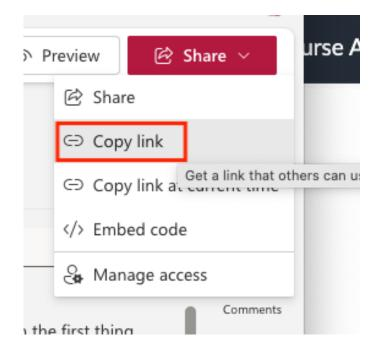
My files > Stream Migrated Videos						
	ß	Name ~	Modified $\downarrow~~{\sim}$	Modified By $ \smallsetminus $	File size $$	
•		how to upload to STREAM-2 🖻 🏠	how to upload to STREAM- 20240313_012341		1.6 MB	
		Gerhardt Table Set-up and Major Counting			67 MB	
		Draping of Abdomen-20240313_125407.mp4	ß	See details	10 MB	
		Removal of Gloves and Gown (End of surge	March 13	Evelyn Chan	97.1 MB	
		Module 1 - Positive Psychology - Flourishin	March 13	Evelyn Chan	44.6 MB	
		Blackboard Course Shell NEW-20200818_0	September 12, 2023	Evelyn Chan	10.9 MB	
	►	Learner Success by Intention-Applying Univ	November 3, 2022	Evelyn Chan	4.82 GB	

Step 7: Click on the Share button at the top right corner of the screen. Note the URL indicates that it is a SharePoint link.

wy Blackboard – B 🥥 Spark 📓 RBC Onlin	ne Banking 🛛 My Blackboard – B., 🧧 Project Manageme., 🔯 TESTMy Black	kboa 🔇 cornerstone 🕜 Food & Drink Men » 🗅 All Book
how to upload to STREAM-20240	313_012341 🕫 🗸 🔎 Search	g ^o (2) ? Evelyn Chan
) 🔓 Record 不 Upload ☆ Favori	te + Playlist 🕞 Move to 🗘 Copy to …	🗇 Preview 🛛 🖄 Share >
		Transcript X (
		Q. Search
		0:07 To upload to stream the first thing 0:10 you need to do is log into one drive.
	How to Upload to STREAM	0.13 So if you don't have the direct link, Click to go forward, hold to see history
	TO SIKEAM	0:16 you can search that on the judgment side, (
		0:19 you can go to judge1.ca search Office 365.
		0.24 The first link.
		0:29 Click here to sign in. 0:33 And then you can type in your
		0.55 And then you can type in your

Step 8: Click on Copy link.

Tip: Use the Copy link button instead of copying and pasting the browser URL.

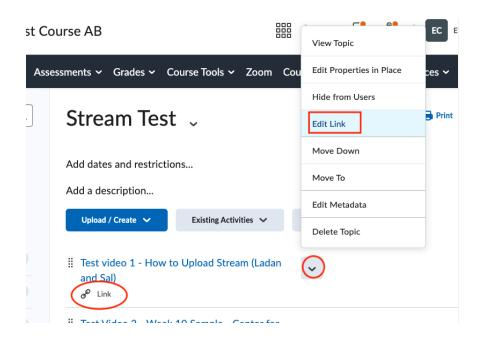


Step 9: You will receive a confirmation that your link has been copied.

Note: Your link will keep your original permissions. To modify, click on the Settings button.



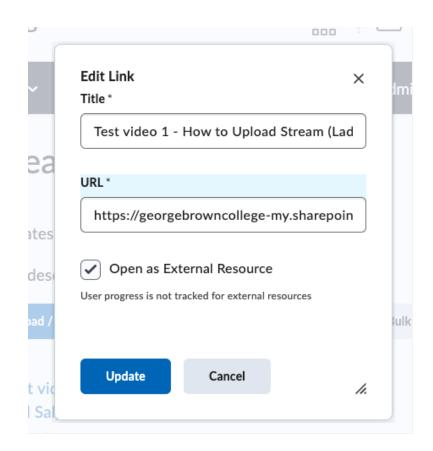
Step 10: Return to Brightspace and locate the video to update. Click on the chevron next to the title and select Edit Link.



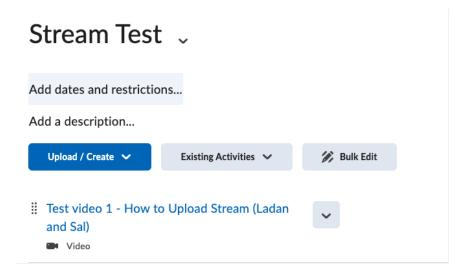
Step 11: In the URL field, select the entire link you want to update. Note the old URL will include "web.microsoftstream.com"

~	Edit Link × Title *	lmir
	Test video 1 - How to Upload Stream (Lad	
ea	URL*	
lates	https://web.microsoftstream.com/video/8	
des	Open as External Resource	
_	User progress is not tracked for external resources	
load /		Bulk E
st vic	Update Cancel	
d Sal		

Step 12: Paste your SharePoint link in the URL field. Click Update.



Step 13: Once the link is updated, your video should display a video icon.



If you require technical assistance, please contact <u>helpdesk@georgebrown.ca</u>